## Join Your Webex Meeting Using Your Mac with Firefox

It's important that you contact your branch office prior to setting up your first meeting.

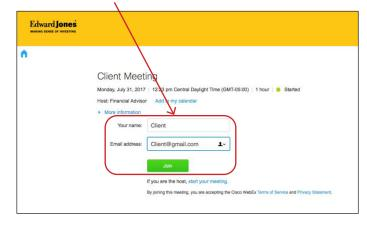
You will complete steps 1 and 2 each time you meet via Webex. Steps 3 through 6 are only required when joining for the first time.

1. Go to the email invitation and click the link to Join the WebEx Meeting.

Hello,
Financial Advisor invites you to join this WebEx meeting.
Client Meeting
Friday, July 28, 2017
1:10 pm   Central Daylight Time (Chicago, GMT-05:00)   1 hr
Meeting number: 921 067 717 Meeting password: QtpXn436
Click on link to JOIN WEBEX MEETING https://ej2test.webex.com/ej2test/j.php?MTID=m14f07eb7ec4e72f3f701ab53c6534274
Add to Calendar
https://ei2test.webex.com/ei2test/i.php?MTID=m8948b32b737cb4b20819f28c270a43b2

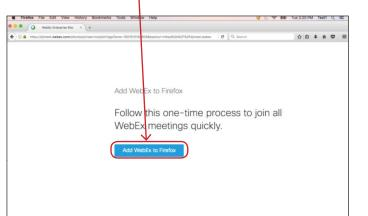
2. Enter your name and email address, and click "**Join**".

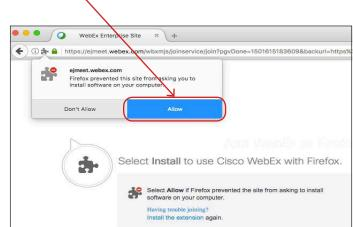
4. Click "Allow".



## 3. Click "Add WebEx to Firefox".

PAGE 1 OF 2

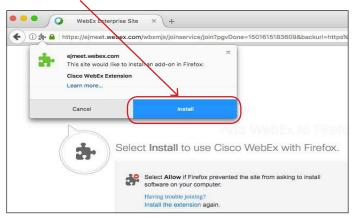




## Edward Jones

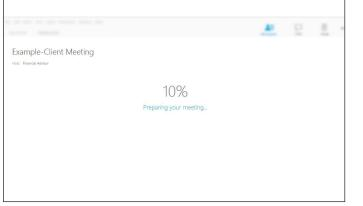
OLM-9783F-C-A1-FIREFOX EXP 31 DEC 2020 © 2020 EDWARD D. JONES & CO., L.P. ALL RIGHTS RESERVED.

5. Click "Install".



6. Click "OK!"

7. WebEx prepares the meeting. When it reaches 100% the meeting has loaded.



8. This is an example of the meeting window.

Quick Start	Meeting Info		Participants
FA	Client Meeting Host: Financial Advisor Meeting number: 286 156 382 Laave Meeting	Participants C Glene (me) PA Financial Advisor (h	(interview)
Connect to	Audio Shara Screen	Turke & Remind	
		Copy Meeting URL	

edwardjones.ca Member - Canadian Investor Protection Fund

